**TRANSFER** 

# NEW STUDENT GUIDE

**FALL 2025** 

SEATTLE UNIVERSITY

#### 2

# CONTENTS

TABLE OF

<u>Message from the Senior Vice Provost </u>
Message from Orientation Programs
Our Jesuit, Catholic Identity
What is Orientation?
<u> Important Dates </u>
<u> Living on Campus</u>
The MOSAIC Center
Academic Advising
Student Financial Services
New Student Checklist
Transfer Orientation
Early Bird Immersions
Seattle University Orientation App
Fall Welcome
Parents, Families and Supporters
Lemieux Library and McGoldrick Learning Commons
<u> Talk Like a Redhawk</u>
Accounts/Logins Quick Reference Guide
Campus Map

# SENIOR VICE PROVOST

Welcome to Seattle University!

Our campus is a welcoming place, full of dedicated and accessible staff, faculty and fellow students who will be alongside you on your journey through college. The Jesuit value of *cura personalis*, or care for the whole person, guides us to help every student feel they can bring their whole selves to the Redhawk community, their backgrounds and identities and feel seen, heard and valued. We care deeply about you and are committed to co-creating your distinctive SU experience in and beyond the classroom.

We also hope to help you discover your spark, what excites you, what brings you joy, while discerning your unique gifts and calling. I encourage you to embrace all SU and Seattle have to offer over your time here, including countless opportunities to explore your passions in real world contexts such as internships, service-learning, research, community engagement and leadership roles. Along the way, you'll experience the SU spirit of belonging, inclusivity and care, while broadening your perspectives and following your intellectual curiosity. We are here for you.

Go Redhawks!

Tamara Herdener Senior Vice Provost for Academic and Student Affairs









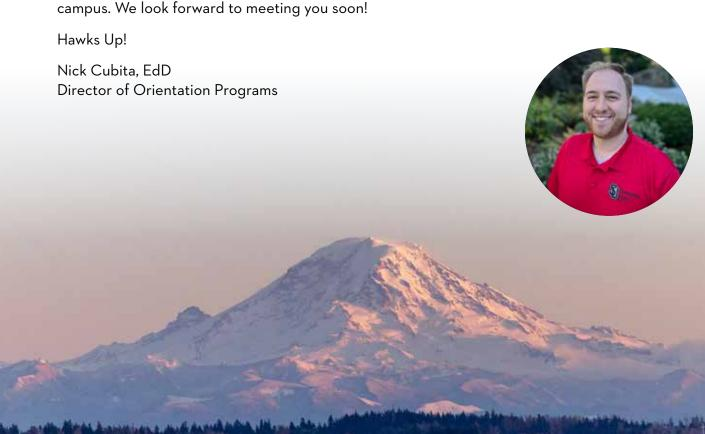
## ORIENTATION PROGRAMS

Welcome to the Redhawk community!

I am excited to be alongside you as you begin this next chapter in your life. The transition to college takes place over many months leading up to your first quarter, throughout your entire first year and beyond. As you acclimate to college life, you will experience ups and downs, successes and challenges, firsts and lasts and many moments living in-between each of these experiences. While it may feel like a roller coaster at times, experiencing these dynamics is normal and we all move through our unique changes at our own pace. Allow yourself grace, patience and understanding as you move forward. Over time, you will become firmly rooted and find success, however you define that, at Seattle University.

Holistic education is a key foundation of a Jesuit, Catholic education. Whether it be changes in your academic pursuits, social and family life, identity exploration and/or personal wellness, staff and faculty at Seattle University are here to support you as you encounter new perspectives and find your sense of belonging in our community. I encourage you to ask that question, join that club, explore your spirituality, apply for that leadership role, stop by faculty office hours, attend an athletic event and embrace Redhawk pride.

Above all, prioritize self-care and let us know how we can support you throughout your time on campus. We look forward to meeting you soon!



## **IDENTITY**

Jesuit education is about excellence with purpose, empowering you to realize your full potential through an inclusive and holistic educational experience. It prioritizes the pursuit of knowledge, critical thinking and intellectual curiosity as lifelong endeavors to better understand and engage with the world.

Seattle University's action-oriented approach emphasizes that what you do with the knowledge you gain is just as important as acquiring it. The Jesuit way is to ask, "For whom?" For whom will you develop your talents, skills and knowledge? In what ways are you called to serve others? While asking these big picture questions, Jesuit education focuses on developing every facet of who you are. This whole-person approach nourishes the mind, body and spirit. It also helps you become a well-rounded individual who is socially responsible, ethically grounded and globally aware.

We welcome you to explore your beliefs by attending interfaith programming across a variety of spiritual and philosophical traditions represented in the Redhawk community. We live out a "faith that does justice" in a variety of ways across campus and one of the primary places we do this is through Campus Ministry. You can volunteer for service activities, engage in discussion groups, attend awareness-raising events, go on domestic and international immersion trips, join others in simple and community living and advocate for justice on campus and around the world.



C

#### **MISSION**

Seattle University is dedicated to educating the whole person, to professional formation, and to empowering leaders for a just and humane world.

#### VISION

We will be one of the most innovative and progressive Jesuit and Catholic universities in the world, educating with excellence at the undergraduate, graduate and professional levels.

#### **VALUES**

- Care: We put the good of students first.
- Academic Excellence: We value excellence in learning with great teachers who are active scholars.
- Diversity: We celebrate educational excellence achieved through diversity.
- ▶ Faith: We treasure our Jesuit, Catholic ethos and the enrichment from many faiths of our university community.
- Justice: We foster a concern for justice and the competence to promote it.
- Leadership: We seek to develop responsible leaders committed to the common good.

"Our Jesuit approach to educating our students goes beyond affording them technical expertise. It does that, to be sure. But it also offers them tools to apply critical perspectives and to engage their deepest values. It pushes against the limits of disciplinary boundaries, bringing philosophical and theological reflection into dialogue with science and engineering and law and policy. This is why we call Seattle University the place 'where innovation meets humanity.'"



-Eduardo Peñalver President, Seattle University

# **ORIENTATION?**

As you begin your journey to becoming a Redhawk, Orientation Programs will be here to support you each step of the way!

Orientation is a hybrid experience that includes online tasks, virtual appointments and an in-person event on campus. The purpose of Orientation is to provide you with the tools needed for a successful transition to college life at Seattle University.

We focus our work around one essential question: "What do new students need to learn to be set up for a successful transition to Seattle University?"

#### ORIENTATION GOALS—



#### SENSE OF BELONGING

You will create a connection with SU and build relationships with peers, faculty and staff.



#### **ACADEMIC SUCCESS**

You will embrace intellectual passions and explore effective learning habits.



#### **INCLUSION & IDENTITY**

You will engage in reflection about your identities and how to build relationships across differences.



#### PERSONAL GROWTH

You will explore your values, sense of purpose and social responsibility.



#### **SELF-RELIANCE**

You will learn how to navigate camps, seek support resources and sustain holistic well-being.

#### **IMPORTANT**

## **DATES**

#### **APRIL 2025**

▶ **April 1**: Orientation Portal opens

#### **MAY 2025**

- May 1: Enrollment Deposit deadline
- May 15: Signup for virtual Transfer Advising Appointments opens
- May 13: Roommate search is available via the Housing Portal
- May 29: Roommate Portal launches

#### **JUNE 2025**

- June 2:
  - Transfer students begin attending advising appointments
  - Early Bird Immersion sign-ups go live
  - Summer Orientation virtual events schedule goes live
- June 3: Priority Deadline for New Student Housing Applications/ Exemptions
- June 18: Redhawk Roundup

#### **JULY 2025**

- July 15: The deadline for roommate searching is 11:59 p.m. PST
- July 29: Room Assignments are available on the Housing Portal at 4 p.m. PST

#### **AUGUST 2025**

- August 5: Move-in appointment available on the Housing Portal
- August 26: Request for early arrival due via the Housing Portal
- ▶ August 28: Transfer Student Orientation

#### SEPTEMBER 2025

- September 16: International Student Orientation
- **September 14-18:** Early Bird Immersion
- September 20: Move-in for new students
- ▶ September 20-26: Fall Welcome
- ▶ **September 24:** First Day of Fall Quarter

#### OCTOBER 2025

October 3: Mass of the Holy Spirit





#### 10

# **CAMPUS**

Living on campus is an integral part of the educational experience. Students residing on campus are often more involved in activities and programs, achieve greater academic success and graduate feeling more satisfied with their overall university experience.

In Housing and Residence Life, we will support you as you transition to living on campus and at Seattle University. The staff will provide you with resources and help you in making connections to university services, programs and events. We foster a vibrant community where you can connect with your peers, engage with faculty and staff members and participate in your new home.

For more information about the residential housing requirement, housing application process, roommate search and the redhawk residential experience, review our <u>Housing Guide</u>.

#### MOVE-IN

The residence halls open for new first-year and transfer students at 8:30 a.m. Saturday, September 20, 2025. You will receive communications from Housing and Residence Life with move-in instructions in August. For guidance about move-in, review our <u>Housing Guide</u>.

#### REDHAWK RESIDENTIAL EXPERIENCE

We believe that learning and academic inquiry are activities that happen both inside and outside of the classroom. Living on campus is more than just having a place to stay—it's about becoming part of a vibrant, supportive and dynamic community where you can truly thrive. Through our Redhawk Residential Experience, we build our community and foster academic success and student growth and development. It is a guided program with three primary goals throughout the year to assist our students in their learning and development:

- Cultivating Connection in Fall Quarter;
- Fostering Self-Discovery and Personal Growth in Winter Quarter;
- Empowering Inclusive and Diverse Communities in Spring Quarter.

To learn more about the Redhawk Residential Experience, visit our Housing Guide.

#### CHOOSING YOUR MEAL PLAN

All food service locations at Seattle University are managed by Redhawk Dining. They are known for their standards of excellence and innovation in sustainable food service.

SU's meal plans provide quality, variety, flexibility and value. Items are priced à la carte so students can choose exactly what they want. The Residential Meal Plan is the minimum required plan for first- and second-year students. The meal plan you select for Fall Quarter will be automatically renewed each quarter unless it is changed within the first 10 class days quarterly.

Redhawk Dining operates 13 diverse food service locations on campus. While hours of operation vary by location, you can always find something open between 7 a.m. and 10 p.m., seven days a week. For more information about hours of operation and menus, visit our <u>Redhawk Dining website</u>.

# **MOSAIC CENTER**

The MOSAIC Center creates Meaningful Opportunities for Student Access, Inclusion and Community at Seattle University. We play a critical role in supporting intercultural learning and development of students. We encourage students to increase their awareness of self and others and their role in co-creating a more inclusive campus culture by cultivating an environment that promotes curiosity and learning.

We support the thriving of our students by:

- Enhancing a sense of belonging and creating opportunities for connection
- Providing social justice education and tools for advocacy
- Providing mentorship and leadership development
- Providing tangible resources and support

#### WHO WE SERVE

The MOSAIC Center serves ALL students! We offer specialized programs and services for:

- Students of color (Black, Indigenous and People of Color)
- · LGBTQ+ students
- First-generation students
- Undocumented students
- Transfer students
- Commuter students
- · Veterans and military-connected students
- Graduate students
- Adult Learners



## THE LINKS

The Links by the MOSAIC Center are six physical student community spaces located throughout campus to support the day-to-day needs of our diverse student populations. The Links program creates caring and inclusive learning communities that provide a broader educational experience steeped in the Jesuit values of Seattle University. Our MOSAIC Community Ambassadors (student employees) offer a variety of educational and social programs to encourage integrated learning and increase students' sense of belonging. Each Link space is equipped with tables, chairs, couches and kitchenette or beverage station. All spaces have additional unique features including study rooms, TVs, fireplaces and more.

#### VETERAN & MILITARY-CONNECTED

All veteran and military-connected students Location: 1103 Building, Room 105

#### INTERCULTURAL LINK

All BIPOC and undocumented students Location: Student Center 322

## GRADUATE STUDENT AND ADULT LEARNER LINK

Graduate students and students 25+ Location: Sinegal 120

## COMMUTER & TRANSFER LINK

All commuter and transfer students Location: Student Center 310

#### FIRST-GEN LINK

All first-generation students Location: Student Center 110

#### PRIDE LINK

All LGBTQ+ students Location: Student Center 390

#### QUESTIONS? WE'RE HERE FOR YOU!



Monday-Friday, 9 a.m.-5 p.m. Pigott Pavilion 180 mosaic@seattleu.edu 206-296-6070

Curious to know more? Visit <u>The MOSAIC Center's website</u> to learn about our programs, events and support resources available to students.

#### **ACADEMIC**

# **ADVISING**

Academic Advising at Seattle University is more than just an appointment to discuss classes. Advising is a partnership between students and their advisor and focuses on collaboration, strategic planning and identifying individual goals.

#### WHO IS MY ACADEMIC ADVISOR?

Your advisor is a staff member who works directly with your academic program to guide you toward successfully completing your degree. We encourage you to check in with your advisor at least once every quarter to ensure you are on track toward graduation.

#### WHAT ARE ADVISING APPOINTMENTS FOR?

Your advisor can help you with:

- Understanding degree requirements
- Connecting you with campus resources
- Selecting courses
- Setting goals
- Choosing a major or minor
- Navigating university policy and more!



#### TRANSFER STUDENT ADVISING AND REGISTRATION

We want to make registration for your first quarter at Seattle University as seamless as possible. Taking your academic interests and anticipated transfer credits into account, your Academic Advisor will create your fall quarter schedule and complete your registration.

See below for a list of step-by-step instructions for you to complete your academic advising process. To complete the steps below login to your <u>Orientation Portal</u> and click on each corresponding checklist item. You can reference these steps on the <u>New Student Advising and Registration website</u>.

- Step 1: Course Preference Form
- Step 2: Complete Required Placement Exams
- Step 3: Schedule an Advising Appointment
- Step 4: Meet with Your Advisor
- Step 5: Submit Your Final, Official Transcripts

# FINANCIAL SERVICES

An education at Seattle University is an investment in your future success. Our team is here to understand your individual financial situation and find ways to meet your needs. At Seattle University, we will work with you to provide guidance, answer questions and help make sure you and your family are making informed decisions every step of the way.

#### STUDENT BILLING AND PAYMENTS

We're ready to assist you and your family/supporters in understanding and paying your bill. This includes responding to questions you raise when you visit our office in-person, posting charges and updates to your account, distributing aid as applicable to your account, setting up payment plans and taking payments.

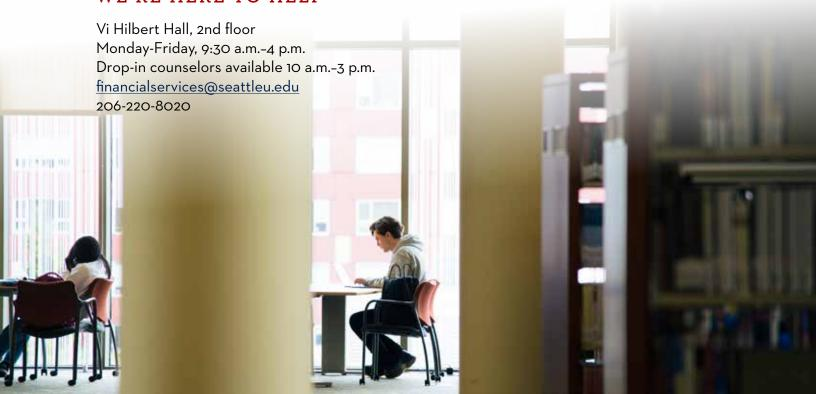
#### **TUITION AND FEES**

Financing a top-tier education may appear overwhelming, yet our goal is to ensure your educational investment is within reach. Tuition, fees or expenses can differ based on program and degree. We're happy to break down the cost of attendance to help you plan for your future goals.

#### FINANCIAL AID AND SCHOLARSHIPS

Whether you're exploring grants, loans or scholarships, we're here to guide you through the application process, ensuring you understand eligibility criteria and deadlines. We'll also help you navigate the complexities of this process and make sure you know all available options. Plus, you can learn how to leverage your merit, need and other circumstances to qualify for specific scholarships.

#### WE'RE HERE TO HELP

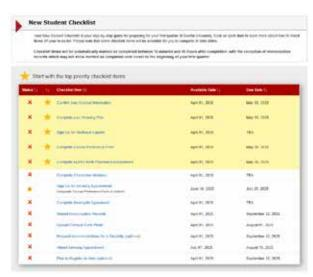


# **CHECKLIST**

The New Student Checklist is a list of tasks you need to complete before starting classes. The information below is the same as you will see on your New Student Checklist in your Orientation Portal, however, you need to complete these tasks in your Orientation Portal. Review the list below to learn more about what you need to complete before you arrive on campus.

#### Complete Your Housing Plan

Completing your Housing Plan in the Housing Portal informs us whether you plan to live on-campus or commute to campus. For more information, review the <u>Housing Guide</u>, visit the Housing and Residence Life webpage or contact the Housing team at housing@seattleu.edu.



#### Submit Meningitis Agreement

Washington state law requires that information on meningococcal disease must be provided to every student prior to class registration.

#### Submit Final College Transcripts Showing Graduation Date

We need your official college transcript on file as confirmation that you have completed your prior college credits. Submit your transcript by following the instructions in your <u>Admissions</u> Portal.

#### Upload Your Campus Card Photo

All Redhawks are provided a Campus Card photo ID that gives you access to printing, your meal plan and buildings including the library, gym and residential communities. You will receive your Campus Card in September.

#### Orientation Modules

Visit <u>Canvas</u> to complete your Orientation Modules, which are full of information about SU's Jesuit character, advising and registration, managing finances, maintaining wellness, student employment, exploring identity and more!

#### Complete 'Voices for Change' Modules

"Voices for Change" promotes a healthier and safer campus environment for everyone. All new undergraduate students must complete two modules: Sexual Assault Prevention and Hazing Awareness and Prevention. Modules include videos to watch, text to read and knowledge checks.

#### O Complete Course Preference Form

This form collects your academic interests for your Academic Advisor to build your Fall Quater course schedule. You'll also share any college course credits you're bringing to SU, whether you're a morning person or if you have commitments that may impact your schedule.

#### O Schedule an Appointment with Your Academic Advisor

During your appointment, you will review your course schedule with your Academic Advisor, discuss your academic and career goals and explore insights on how to make the most of your time at Seattle University.

#### Submit Immunization Records

Prior to arrival on campus or attending classes, undergraduate students are required to provide proof of immunity to measles. Find more details about immunizations <u>here</u> and submit your information via our Online Student Health Immunization Form.

#### Request Accommodations for a Disability (if applicable)

Students who are requesting academic, housing and meal plan accommodations for the first time at Seattle University are required to complete the New Student Application and meet with a staff member before receiving services.

#### Confirm Your Contact Information

Please review your contact information and update as needed.

#### Plan to Register to Vote (optional)

For many new students, this fall may be your first election in which you are eligible to vote. We encourage you to register to vote before you start classes, as absentee ballot timelines and voter registration deadlines vary across states.

#### RSVP for Transfer Student Orientation

We strongly encourage you to attend Transfer Student Orientation so you can learn about essential campus resources, find your flock of new friends, connect with faculty and be prepared to start classes.



#### TRANSFER STUDENT

## **ORIENTATION**

#### WHAT IS TRANSFER STUDENT ORIENTATION?

Transfer Student Orientation is a one-day experience for you and up to two guests to join us on campus in August to learn about essential campus resources and find new friends. We strongly encourage you to attend Transfer Orientation so you can be prepared to start classes in the fall. However, participation is not a required part of Orientation.

#### WHEN IS TRANSFER STUDENT ORIENTATION?

Transfer Student Orientation takes place on Thursday, August 28. Overnight housing is not provided for students attending Transfer Student Orientation. Please do not finalize travel plans to attend the Transfer Orientation session before you receive confirmation of your RSVP, as space is limited.

#### WHAT HAPPENS AT TRANSFER STUDENT ORIENTATION?

Students will connect with other transfer students, explore transfer-specific resources, engage with academic and student engagement leaders on campus and participate in workshops focused on navigating the realities of transferring to Seattle University.

Guests will attend sessions focused on supporting their student through their transition to Seattle University, hear from current students about their transfer experience and engage with academic and student engagement leaders on campus.

#### HOW DO I SIGN UP FOR TRANSFER STUDENT ORIENTATION?

- **Students:** Log into your Orientation Portal and click on the "Orientation Events" tab. There is no fee to attend Transfer Student Orientation. The cost of this program is included in the Orientation Fee that is part of your Fall Quarter bill.
- Parents/Guests: After students sign up to attend Transfer Student Orientation, they can add up to two parents/guests to their RSVP. There is a \$55 fee for each guest who attends Transfer Student Orientation, which covers meals and program supplies. Guest fees can be paid with a debit or credit card. The guest fee must be paid at the time of signing up.

Only students can log into their Orientation Portal to access and complete the RSVP form for Transfer Student Orientation. We strongly encourage students and any guests to complete their RSVP form together so you may coordinate dates and travel plans.

## **IMMERSIONS**

#### WHAT ARE EARLY BIRD IMMERSIONS?

Early Bird Immersions are optional early arrival programs that offer new students the opportunity to come to campus a few days before Fall Welcome and connect with other new students who share their passions and interests. Each experience focuses on a different theme, such as outdoor adventure, community service, identity exploration and academic success.

#### WHY SHOULD I SIGN UP FOR AN EARLY BIRD IMMERSION?

Participating in an early arrival program is an opportunity to make new friends with similar interests, move into your residence hall early (if living on-campus) and get settled into life at Seattle University a few days before the start of Fall Welcome.

#### IS THERE A COST FOR EARLY BIRD IMMERSIONS?

Some programs have a fee and others have no cost. Program fees cover the cost of meals and program supplies and activities. Some programs offer scholarship requests for financial assistance.

#### HOW DO I SIGN UP FOR AN EARLY BIRD IMMERSION?

In early June you will be able to sign up for an Early Bird Immersion in your Orientation Portal.

#### HOW WILL MY MOVE-IN BE DIFFERENT?

Students living in on-campus residence halls will be approved to move in early for their immersion program. Your move-in date and time will depend on which immersion you sign up for. Early move-in dates and times will be noted on the sign-up form for each immersion. After your attendance is confirmed, detailed move-in instructions will be emailed to your Seattle University email in August. Students attending an immersion program will not need to request an early arrival date in the Housing Portal. There is no additional cost for early move-in.



## **2025 IMMERSIONS**

#### NEW STUDENT STARTUP: ALBERS CONNECTION EXCHANGE

Host: Albers School of Business and Economics

Begin building your network of fellow future business leaders while connecting with staff, faculty and leaders from the Albers School of Business and Economics. You'll participate in a range of informative and interactive activities related to majoring in business, learn about resources such as the Albers New Student Mentor Program and Albers Career Center and attend social events with your new classmates!

#### **BUILDING CONMUNITY!**

Host: College of Nursing

Join nursing advisors, faculty and current students at the Clinical Performance Lab to learn more about the College of Nursing. Students will be able to watch a nursing simulation, learn a nursing assessment skill, meet with current students and learn more about their upcoming program of study.

#### CENTRAL SEATTLE WALKING TOUR

Host: Sundborg Center for Community Engagement (CCE) and Campus Ministry

Part-pilgrimage, part-immersion, part-retreat! Gather with fellow new Redhawks and campus leaders on a walking tour of the neighborhoods and community partners in Seattle University's backyard. Learn about local social justice issues, explore opportunities to make a positive impact on your new community, deepen your understanding of community engagement and reflect on a commitment to justice in the Jesuit tradition.

#### CONNECTIONS LEADERSHIP PROGRAM PLUS (CLP+)

**Host:** The MOSAIC Center

CLP+ is an immersive experience designed to support new students of color and first-generation students to develop a community on campus, learn about opportunities for engagement and resources that can support their success, and develop leadership skills as they transition into college. You'll examine personal values while exploring concepts around social justice and finding strategies to navigate these systems. CLP+ begins as a pre-fall immersion program and continues throughout the Fall quarter with regular touchpoints with staff and peer mentors.

## LEAP: LAUNCHING EXCELLENCE IN ACADEMIC PURSUITS IN SCIENCE AND ENGINEERING

Host: College of Science and Engineering

LEAP into the school year with a community of fellow scientists and engineers! Cultivate connections with science and engineering students and faculty, participate in social and investigative activities on campus, experience the local neighborhoods and learn approaches for succeeding academically. All this while also developing social networks and pursuing future exploration in our disciplines across campus.

#### UREC HIKING TRIP 1: LITTLE SI

Host: UREC (University Recreation)

Join fellow new Redhawks and campus leaders from UREC on a classic Seattle one-day hike at Little Si! We will meet on campus, then drive out to a small rocky bluff that is a moderately graded 3.7 mile trail with a gain of 1,300 feet. Although relatively steep inclines bookend this hike, this primarily north-to-south route is perfect for beginners.

#### UREC HIKING TRIP 2: DIRTY HARRY'S BALCONY

**Host:** UREC (University Recreation)

Join fellow new Redhawks and campus leaders from UREC on a one-day hike at this 4.3-mile out-and-back trail! Get a workout and experience rock work completed by Department of Natural Resources and WTA volunteer crews on this hike. Your reward is a rocky overlook from which you can marvel at Mount Kent, McClellan Butte and Mount Washington, the behemoths forming the south rim of the west entrance to Snoqualmie Pass.

#### ROOTS & ROUTES: OLYMPIC PENINSULA TRIP

Host: UREC (University Recreation) and Campus Ministry

Find and build your SU community over five days and four nights on the shore of Lake Crescent in Olympic National Park! Spend your days hiking, biking and canoeing and your evenings engaging in fun activities. All programming is beginner-friendly and previous outdoor experience is not required. In the evenings, we will reflect on the start of your college experience and discuss different possibilities for connecting with your new SU community. Transport, food, lodging and activities are all included in the cost of the program.






# **ORIENTATION APP**

The Orientation App is the home of the complete Transfer Student Orientation and Fall Welcome schedules. By using our App, you will have access to all event times, locations and descriptions, as well as transition support resources readily available in one place whenever you need them! Our App is free to download and use. Families and supporters can also view the schedule and resources. We will inform you of any last-minute reminders or schedule changes with app notifications.





Search for "Seattle University Orientation" in your app store to download.

For detailed steps, use our Steps to Download Our Guide App to Your Mobile Phone.

# FALL WELCOME

Fall Welcome takes place Saturday, September 21 through Friday, September 27. This series of events includes campus traditions, academic welcomes, orientation groups and social activities.

Fall Welcome events are for all new first-year students (residential and commuter) and new transfer students living in on-campus housing.

New Student Convocation and school and college convenings are required for all new students.

Parents, families and supporters are invited to join us for our Resource Fair, Family Hospitality Area and Fall Welcome Kickoff before departing campus around 4:30 p.m.

## **FALL WELCOME EVENTS**

- New Student Move-In
- ▶ Fall Welcome Kickoff
- Residential Community Event
- Commuter Community Event
- Orientation Groups
- Social Activities
- Seattle City Excursions
- Welcome Mass
- Seattle U Class Photo
- Movie Night on the Lawn
- New Student Convocation

- Academic Convenings
- Battle of the Hawks
- Inclusion Workshops
- Redhawk Ring-In
- Night at UREC
- Student Center Takeover
- Athletic Games
- First Day of Class Photos
- Mass of the Holy Spirit
- Campus Tour & Scavenger Hunt







## A TIME OF EXCITEMENT AND POSSIBILITIES

We recognize that your student's transition to college can be just as big of a transition for you! Moving on to college represents a significant step toward adulthood, whether your student lives at home or on campus. This transition into adulthood is a huge development step for your student, for you as a parent and for the rest of your family. We offer Orientation sessions and events specifically focused on exploring resources to help you support your student as they begin to navigate the realities of college life.

#### HOW DO WE SUPPORT YOU?

Orientation Programs will copy you on most email messages sent to your student prior to the start of classes. You will also receive a monthly newsletter that highlights important information and resources to support your transition experience. Additionally, we have family-specific sessions and events for you throughout Summer Orientation and Fall Welcome, which you can find on our <u>Families and Supporters webpage</u>.

#### **BEYOND ORIENTATION**

Much like your student, Seattle University is here to support you beyond Orientation and through Commencement. Once Orientation ends, we'll stay connected in the following ways:

- Family Connections Newsletter
  - We'll send you a monthly newsletter that shares upcoming dates, university announcements and relevant topics of discussion to bring up with your student.
- Online Resources
  - · We've compiled a list of books that offer helpful insight into parenting a college student
  - Review our <u>guide of monthly issues</u> we know students often experience at certain times of the year
  - Our <u>Frequently Asked Questions website</u> for families lists our most common questions

#### FAMILY WEEKEND & HOMECOMING

Save the Date: November 7-9, 2025

Join us for a weekend of fun at Family Weekend during Homecoming. Whether your student is a first-year or senior, we have events for you to enjoy with other families and students. We cannot wait for you to be a part of the celebration of our Redhawk spirit!



## **LEMIEUX LIBRARY**

#### AND McGOLDRICK LEARNING COMMONS

The Lemieux Library is at the center of teaching, learning and research, offering a wide range of resources, services, expertise, spaces and technology. Most importantly, the library supports our students' academic and personal journeys. Enjoy 24/7 services, access to vast digital and print resources and modern lab spaces to support your coursework and creative projects.

The Lemieux Library and McGoldrick Learning Commons adapts to meet the ever-changing needs of its users, including students, researchers and faculty.

In this way, the library has developed physical and virtual spaces to reinforce collaborative, exploratory and peer-led learning.

The McGoldrick Learning Commons, operated by the Learning Commons Partners, includes:

- Billodue Makerspace (located in the Sinegal Center)
- Learning Assistance Program
- Math Lab
- Media Production Center
- Research Services
- Writing Center

## **24/7 SPACES**

24/7 study spaces are available, including:

- 1st Floor: Garden Reading Room and Computer Lab (Rm. 101)
- 2nd Floor: Byte Café & Bangasser Reading Room (Rm. 214)
- Online Research Computer Lab (Rm. 208)

Access to 24/7 spaces is limited to current SU students, staff and faculty. An active SU ID card is required to enter the spaces after hours.

## **COMPUTER LABS**

The Library and Learning Commons houses three computer labs and laptops are available for checkout at the 3rd Floor Circulation Desk. Computer Labs on the first and second floors are accessible 24/7 to students, faculty and staff with a valid campus ID card.

#### 25

#### TALK LIKE A

# **REDHAWK**

As someone new to our campus, you will be learning a lot about Seattle University. Read on for a list of phrases and acronyms used across the Redhawk community!

**Assistant Residential Community Coordinator (ARCC):** Part-time, live-in professional staff member in the residence halls who assists the Residential Community Coordinators.

**The Bistro:** Short for the "Hawks Nest Bistro," this is an eatery on the Student Center third floor.

The Bottom Line: Food center in the Pigott Atrium.

**The Byte:** Café in the library.

**C Street (Cherry St. Market):** The main eatery in the Student Center, officially known as Cherry Street Market.

**Camp Min:** Campus Ministry, which encourages students to explore faith and life's big questions. Open to all students.

Cap Hill: Capitol Hill. The neighborhood surrounding and north of campus.

**CAPS:** Counseling & Psychological Services. Time-limited individual and group counseling and referrals.

**CCE:** The Sundborg Center for Community Engagement: Main entry point for students, faculty and staff who want to engage in the local community.

Chapel: Chapel of St. Ignatius.

**ConnectSU:** An <u>online platform</u> where you can learn about clubs/organizations to join and events happening at SU.

**The Core:** A multidiscipline curriculum for all students, in addition to their major.

**CSI:** Center for Student Involvement: student activities, student government, student leadership, student clubs.

DA: Desk Assistant at one of the residence hall desks.

DPS: Department of Public Safety, available for support on campus 24/7.

**Handshake:** Online career development platform that includes on/off campus job searches, resume support, career counseling, interview help and more!

**HAWC:** Health and Wellness Crew: Wellness peer educators.

**Homecoming:** A campus-wide celebration packed with a series of events and programs for all Redhawks to enjoy.

**Hub Desk:** The information desk on the first floor of the Student Center.

**ISSC:** International Student and Scholar Center, located in Pigott Pavilion.

**KXSU:** Seattle University's student-run radio station.

**Links:** "Home away from home" spaces that provide welcoming environments to support the day-to-day needs of the complex lives of commuter, transfer, first-generation, graduate and adult learner students. Explore study spaces, kitchenettes, access to campus resources, computers, and printers.

mySeattleU: Student online access to academic records, registration, financial aid, bills, student employment.

**NSR (New Student Retreat):** An opportunity for new students to reflect on their transition and have fun.

**Office Hours:** An opportunity to talk with your professors to discuss questions you may have about your class or other related topics (usually announced in class and in your syllabus).

**OL (Orientation Leader):** Peer leader who helps new students transition to university life.

**ORCA Card:** Transportation card used across systems in the Seattle area.

**Quad:** Short for "quadrangle," the Quad is located in the heart of campus and home to our fountain.

Quadstock: Annual spring music festival sponsored by SEAC.

**RA (Resident Assistant):** Student staff member on residence hall floors who help build community.

**Redhawk Center:** The campus athletic and recreation complex.

**Redhawk Service Center:** Co-located resources of the Registrar's Office and Student Financial Services in Vi Hilbert Hall.

**RedhawkTHON:** Student philanthropy organization raising money for Seattle Children's Hospital.

**Residential Community Coordinator (RCC):** Full-time, live-in professional staff member in the residence hall.

Rudy the Redhawk: Seattle University mascot.

**SEAC:** Student Events and Activities Council. A student programming body on campus. Plans large scale signature programs and off-campus excursions.

**Search:** A retreat sponsored by Campus Ministry focused on self-discovery in the context of community.

**SGSU:** Student Government of Seattle University.

**Upper/Lower Mall:** The main North/South walking thoroughfares through campus.

**UREC:** University Recreation: Intramural Sports, sport clubs, workout space/group fitness classes, aquatics facility/lessons, outdoor activities.

## QUICK REFERENCE GUIDE

#### CHECKING YOUR EMAIL

Seattle University provides a single Office 365 email account (yourusername@seattleu.edu) to every student. This is the primary email account we will use to contact you for Orientation updates and reminders. Official University communications, campus news and other important alerts are delivered to your email account. We encourage you to check your Seattle University email multiple times a day so you do not miss any important messages.

#### **CANVAS**

Canvas is the university's learning management system (LMS), managed by the Center for Digital Learning and Innovation (CDLI). This system brings improved collaboration and learning for students and faculty. Visit <a href="mailto:seattleu.instructure.com">seattleu.instructure.com</a> and log in with your SU account credentials.

#### **MYSEATTLEU**

MySeattleU is a centralized platform where you can access your Student Account Center, review and manage your Financial Aid information, navigate Student Planning (for your Program Evaluation and Course Registration), submit timesheets for on-campus jobs, view final grades when posted and more. This site is a tool students utilize and refer to frequently throughout their time at Seattle University. Becoming familiar with mySeattleU soon will help make your transition to college smoother!

#### ORIENTATION PORTAL

Your Orientation Portal is a central hub for navigating your transition to college. It is the home of your New Student Checklist and your go-to spot to sign up for virtual and in-person events. We'll send you emails with updates and reminders to let you know when new tasks become available and when event sign-ups go live. Click here to access your Orientation Portal and bookmark this link in your browser for easy access!

#### REDHAWK ADMISSIONS PORTAL

Undergraduate applicants receive access to their <u>Redhawk Admissions Portal</u> upon applying to SU. It is your go-to place to access important updates, information and resources related to your admissions application and next steps. You can use the Redhawk Admissions Portal to view your admissions decision, view your financial aid award, confirm your enrollment and learn about next steps before you enroll.

#### REDHAWK HUB

The <u>Redhawk Hub intranet</u> serves as a one-stop shop for students, faculty and staff. This Hub is a centralized location to find university updates, upcoming events and quick links to resources across campus.





### CAMPUS BUILDINGS & AREAS

1103 East Madison Building	1103	Laund
1313 East Columbia Building	. CLMB	Lee C
Administration Building		Lemie
Advancement & Alumni Building	ADAL	Logan
Arrupe Jesuit Residence	ARRP	Logan
Bannan Center	BANN	Loyola
Bellarmine Hall	BELL	Madis
Campion Hall	. CAMP	Murph
Casey Building and Casey Commons	CASY	O'Brie
Championship Field	. CHAF	Pigott
Chapel of St. Ignatius		Pigott
Chardin Hall	. CHDN	Redha
Douglas Apartments	.DOUG	Seattle
Fine Arts Building	FINR	Sinega
Garrand Building	GARR	Stude
Harding Building	. HRDG	Sulliva
Vi Hilbert Hall Admissions	HILB	Xavier
Hunthausen Hall	. HUNT	Yobi A
Kolvenbach House 1217	KV17	
Kolvenbach House 1220	. KV20	

Laundry BuildingLDRY
Lee Center for the Arts
Lemieux Library & McGoldrick Learning CommonsLEML
Logan Court 819 A,B,C
Logan Court 821 B,C
Loyola Hall College of EducationLOYA
Madison Building Campus Store MADI
Murphy Apartments ATMA
O'Brien Center OBRN
Pigott BuildingPIGT
Pigott Pavilion for Leadership PAVL
Redhawk Center Athletics & Fitness Center HAWK
Seattle University Park Logan FieldSUPK
Sinegal Center for Science & InnovationSINE
Student CenterSTCN
Sullivan Hall School of Law
Xavier HallXAVR
Yobi Apartments
•

## SEATTLE UNIVERSITY